

The eVue[™] digital imaging system is optimized for on-wafer test with Cascade Microtech's probe stations. The revolutionary multi-optical path, multi-camera design of eVue offers the perfect balance of optical resolution, digital zoom and live-motion video. The eVue utilizes 3MP cameras to enhance optical visualization and uses an increased color frame rate to ensure efficient wafer and in-die navigation. With the VueTrack[™] on-site probe-to-pad alignment technology, eVue continues the tradition of innovation to increase productivity with fast navigation, set-up and unattended thermal test functionality.

With the Velox[™] probe station control software, the eVue automates pattern recognition, pixel-to-micron calibration and enables a CellView feature for fast sub-die navigation. The eVue powered by Velox software enables fast and precise small-pad probing with easy point and shoot navigation, digital zoom and image capturing.

FEATURES / BENE	:FII5
Easy, accurate navigation	Quick, easy probe tip navigation with large field of view and high magnification Fast and precise wafer, die, sub-die and small-pad probing with multi-cam, quad-view and picture-in-picture capabilities
Productivity	Unattended testing over multiple temperatures with VueTrack technology Fast setup, navigation and data collection with Velox software
Real-time Z-profiling and XY correction	Automate small pad probing by optimizing Z-height, eliminating the potential for non-uniform probe overdrive Collect repeatable and accurate data by minimizing probe-to-probe alignment errors
Software tools for fast, accurate probe-to-pad alignment	Fast and accurate probe card alignment and planarization using multi-view function (up to 28 sub-views) Reduce measurement time using automatic RF probe tip alignment and ISS navigation
Easy image capture and export	Easy capture of high-resolution images (3 Megapixel) and ability to record live-motion views Easy export and email of image/video files

FEATURES / BENEFITS



OPTICAL PATH					
Objective: Mitutoyo M Plan APO	Optical* path+camera	Optical path magnification	FOV X (mm)	FOV Y (mm)	Maximum image density**
	1	0.5	13.10	9.84	
2X	2	2.0	3.28	2.46	2.440
	3	5.0	1.31	0.98	
	1	0.5	5.24	3.94	
5X	2	2.0	1.31	0.98	15.252
	3	5.0	0.52	0.39	
	1	0.5	2.62	1.97	
10X	2	2.0	0.66	0.49	61.009
	3	5.0	0.26	0.20	
	1	0.5	1.31	0.98	
20X	2	2.0	0.33	0.25	244.036
	3	5.0	0.13	0.10	
	1	0.5	0.52	0.39	
50X	2	2.0	0.13	0.10	1525.228
	3	5.0	0.05	0.04	

* Maximum zoom ratio path 1 = 3.8, path 2 = 9.8, path 3 = 40

** Maximum image density is the ratio of camera array size to FOV @ 2048x1536 using optical path 3

OPTICAL APPLICATIONS

	N.A	Resolving power*	Working distance	Depth of focus	FOV Max eVue 40X and 10X	FOV Min eVue	Applicat 40X only		
Mitutoyo M Plan AP	0	μm	mm	μm	X,Y mm @ 0.5X mag	X,Y mm @ 20.0X mag	DC/CV, FA, DD	RF	Z Z Profiling
2X	0.055	5.0	34	91.00	13.10 x 9.84	0.33 x 0.25			\otimes
5X	0.14	2.0	34	14.00	5.24 x 3.94	0.13 x 0.09	O	•	\otimes
10X	0.28	1.0	33.5	3.50	2.62 x 1.97	0.07 x 0.05	0	•	•
20X	0.42	0.7	20	1.60	1.31 x 0.98	0.03 x 0.02	٠	•	•
50X	0.55	0.5	13	0.90	0.52 x 0.39	0.01 x 0.01	0		O

 \bullet = Best, \bullet = Good, \otimes = Not supported

* Resolving power and focal depth based on reference wavelength of 550 nm

** Minimum FOV listed is for eVue 40X models. For eVue 10X models, the minimum FOV is approximately 1/10 of the maximum FOV shown.

SOFTWARE

BASE PACKAGE	eVue 10X and 10X PRO	eVue 40X and 40X PRO
Standard Software Features	•	•
Single view (1024 x 768)	•	•
Color mode	٠	•
Monochrome mode	٠	•

SOFTWARE (CONTINUED)

	eVue 10X	eVue 10X	eVue 10X PRO	eVue 40X PRO
Measuring tape tool	٠	٠	٠	٠
Cross-hair tool	٠	•	٠	٠
Image annotations, text overlays, scale indicators*	٠	•	٠	٠
Image capture (BMP, JPG, TIFF)	٠	•	٠	٠
Automatic pixel-to-micron video calibration (semi-auto stations)	٠	•	٠	٠
Quick zoom toolbar, user defined presets	•	•	٠	٠
Manual Z-profile (with stage)	•	٠	٠	٠
Single Z-profile map	•	•	٠	٠
Fast auto-gain control*	٠	٠	٠	٠
Remote focus with range indicator*	•	٠	٠	٠
Auto focus				
Automatic Z-profile (with eVue-III)			٠	٠
Multiple Z-profiles (load / save)			٠	٠
Z-profile setup / guide			•	٠
Profile using die locations			٠	٠
Real-time auto Z-height			٠	٠
Fast auto contact/separate focus tracking			٠	٠
Multi-view mode				
Probe card alignment tool			٠	٠
High-resolution video (1280 x 1024)			٠	٠
Camera select (1, 2)			٠	٠
Camera select (1, 2, 3)			٠	٠
Single view			•	٠
Multi-window views			٠	٠
Primary + 3, 5, 6, 7, 16, 28 sub views*			٠	٠
Multi-cam mode				
			٠	٠
Single view with magnifier			•	•
Picture-in-Picture view (PIP)			•	•
Dual view			•	•
Quad view (3 camera visualizer with pan and zoom)			•	٠
Vertical / horizontal setup			•	٠

*Requires Nucleus™ 4.1 or Velox 2.0 or later

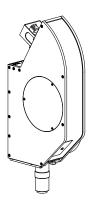
HARDWARE

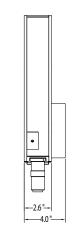
HARDWARL					
	eVue 10X	eVue 40X	eVue 10X PRO	eVue 40X PRO	
Zoom range	0.5 - 5.0	0.5 - 20.0	0.5 - 5.0	0.5 - 20.0	
Zoom resolution		0.1X through zoo	om range		
Zoom features	Par focal, Par	centric, and Par theta	a throughout zoom i	range	
Remote focus resolution	0.2 µm	0.2 µm	0.2 µm	0.2 µm	
Remote focus range	2 mm	2 mm	2 mm	2 mm	
Auto focus			Yes	Yes	
Optical path+camera	Two cameras	Three cameras	Two cameras	Three cameras	
maging technology		Color imag	jing		
lumination system	LED (s	solid state, long life) i	llumination system		
Standard video frame rates (1024 x 768)					
Color / Monochrome	45.5 fps	45.5 fps	45.5 fps	45.5 fps	
High-resolution video frame rates (2048 x 15	36)				
Color / Monochrome			13.1 fps	13.1 fps	
Auto objective identification	Yes, when using intelligent objective mount				

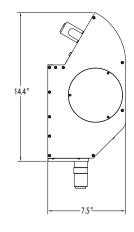
*Frame rates are typical values in frames per second (fps) and are effected by the scene being viewed, zoom ratio and camera exposure settings in the eVue system software.

HARDWARE / REQUIREMENTS

Weight	3.72 kg (8.2 lbs) without focus block
LED lamp life	5000 hours average (3-4 years typical usage @ 25°C)
Operating conditions	
Voltage	Input: 47-63 Hz, 100-240 VAC, 0.55 A (CE,UL,ETL), Output: 12 VDC, 2.08 A maximum
Temperature	+20°C to +50°C (+68°F to 122°F)
Humidity	20 to 85 %, non condensing
MTBF (mean time before failure of non-consumable parts)	30,000 (10 year useful life)
Recommended objective lenses	Mitutoyo 2X, 5X, 10X, 20X, 50X (M Plan APO, SL)
Computer requirements	Compatible with Cascade Microtech's eVue "certified" computer only







COMPONENTS INCLUDED IN ALL MODELS

Multi-CCD microscope/imager

Sub-micron programmable remote focus stage

Integrated LED illumination system

USB remote control box

Intelligent objective lens mount

Digital video PC interface card

Video processing software

Velox software integration module

AVAILABLE MODELS

	PRE-CONFIGUR	PRE-CONFIGURED PACKAGES BY PROBE STATION TYPE			
	Elite™ 300	Summit™	As a station accessory		
eVue 10X	P/N 151-521	P/N 151-522	P/N 151-523		
10X standard zoom range (two cameras)	Included	Included	Included		
2″ heavy duty focus block	Not required	Included	Included		
High-performance computer with 20" LCD monitor	Not required	Not required	Included		

eVue 40X	P/N 151-541	P/N 151-542	P/N 141-543
40X extended zoom range (three cameras)	Included	Included	Included
2″ heavy duty focus block	Not required	Included	Included
High-performance computer with 20" LCD monitor	Not required	Not required	Included

eVue 10X PRO	P/N 151-531	P/N 151-532	P/N 151-533
PRO package containing three software toolkits	Included	Included	Included
Multi-Z (optical Z-contact system, autofocus)			
Multi-cam (wafer-probe navigation, picture-in-picture)			
Multi-view (hi-res video, probe card alignment, probe zoom views)			
10X standard zoom range (two cameras)	Included	Included	Included
2" heavy duty focus block	Not required	Included	Included
High-performance computer with 20" LCD monitor	Not required	Not required	Included

eVue 40X PRO	P/N 151-551	P/N 151-552	P/N 151-553
PRO package containing three software toolkits	Included	Included	Included
Multi-Z (optical Z-contact system, autofocus)			
Multi-cam (wafer-probe navigation, Picture-in-Picture)			
Multi-view (hi-res video, probe card alignment, probe zoom views)			
40X extended zoom range (three cameras)	Included	Included	Included
2″ heavy-duty focus block	Not required	Included	Included
High-performance computer with 20" LCD monitor	Not required	Not required	Included

P/N 131-954 INTELLIGENT OBJECTIVE LENS MOUNT

The intelligent objective lens mount is used with eVue digital imaging systems, and includes a programmable memory device for storing microscope objective lens information (magnification, N.A. (Numerical Aperture), brand, serial number, pixel-to-µm ratio). This information is read from the Intelligent Mount when inserted into the eVue digital imaging system, and is used to automatically configure and optimize performance.

P/N 131-964 UPGRADE, PRO PKG

High-performance "PRO package" upgrade for eVue digital imaging systems

This will upgrade a basic eVue system to include all the features of the PRO package eVue versions.

The eVue PRO package upgrade includes the following:

Software toolkits						
Multi-Z (optical Z-contact system, autofocus)						
Multi-cam (wafer-probe navigation, Picture-in-I	Multi-cam (wafer-probe navigation, Picture-in-Picture)					
Multi-view (high-resolution video, probe card al	ignment, multi-needle views)					
On-site installation						
OBJECTIVES						
P/N 102-516 Mitutoyo M Plan APO 2X Objective	•					
P/N 106-762 Mitutoyo M Plan APO 5X Objective	•					
P/N 102-517 Mitutoyo M Plan APO 10X Objective	•					
P/N 102-518 Mitutoyo M Plan APO 20X Objective*	•					
P/N 102-293 Mitutoyo M Plan APO 50X Objective*	•					

● = Recommended, ● = Available *Not compatible with Celadon VersaTile probe cards due to the high profile of the probe card.

VUETRACK TECHNOLOGY

The VueTrack technology provides a novel method to track probe tips and correct for drift, allowing a customer to run a probe station unattended at multiple temperatures with no operator intervention. The VueTrack technology significantly increases test productivity and test cell efficiency by eliminating the idle time between temperature transitions and automatically generating parametric and reliability data. The VueTrack technology is compatible with Cascade Microtech's Elite, Summit 12000B and S300 series of probe stations.

HTS ENHANCEMENTS

High Thermal Stability (HTS) enhancements minimize the thermal drift of the probe supporting components. They are made of high temperature stable materials such as Invar. Using HTS enhancements, transition and die soak time can be minimized to optimize the probe station's productivity.

AVAILABLE ITEMS*

VueTrack technology** VueTrack 30-day demo license*** HTS platen HTS probe card holder HTS probe arms for probes (DCP or DCP-HTR or PTT needles) HTS probe tips for DCP-HTR VueTrack / HTS upgrade package

* Contact Cascade Microtech for details.

** Nucleus 4.1 or Velox 2.0 or later and eVue PRO model required. Contact Cascade Microtech for software upgrade and/or eVue PRO upgrade.

*** Nucleus 4.1.2 or Velox 2.0 and Cascade Microtech's on-site application training required. Contact Cascade Microtech for software upgrade and/or eVue PRO upgrade.

© Copyright 2016 Cascade Microtech, Inc. All rights reserved. Cascade Microtech is a registered trademark, and eVue, YueTrack, Nucleus, Elite, Summit and Velox are trademarks of Cascade Microtech, Inc. All other trademarks are the property of their respective owners.

Data subject to change without notice

EVUE-DS-0716

Cascade Microtech, Inc. Corporate Headquarters toll free: +1-800-550-3279 phone: +1-503-601-1000 email: cmi_sales@cmicro.com

Germany phone: +49-35240-73-333 email: cmg_sales@cmicro.com

Japan phone: +81-3-5615-5150 email: cmj_sales@cmicro.com

China phone: +86-21-3330-3188 email: cmc_sales@cmicro.com Singapore phone: +65-6873-7482 email: cms_sales@cmicro.com

Taiwan phone: +886-3-5722810 email: cmt_sales@cmicro.com

