

L40/M40 Thermal System: -55°C to +200°C

This guide contains information to help prepare your facility for the arrival of your ATT Test Systems L40/M40 thermal system.



NOTE

Operation at negative temperatures requires a shielded system.

Thermal System Requirements

Clean Dry Air (CDA)



WARNING

Operating the system without sufficient air pressure or flow can cause significant component damage. The control unit and the chiller must be connected to common ground.

FormFactor does not endorse or recommend using nitrogen instead of CDA for thermal system operation with any FormFactor system due to the risk of oxygen depletion in the working environment. If your testing configuration requires the use of nitrogen instead of CDA for MicroChamber purge, time in Quick Purge mode should be controlled. Discuss your setup with your safety and facilities departments to ensure that the oxygen flow in your working environment is adequate to dissipate any nitrogen build up. The use of oxygen sensor alarms is also recommended. For MicroChamber purge requirements, refer to your probe station Facility Planning Guide.

Cooling medium	 ISO 8573.1 Class 1.1.1 (-70°C dew point, oil less than 0.01 mg/m³) 	
Temperature	Minimum: 5°C Maximum:30°C	
Flow rate	 Cooling from 200 to 52°C: 260 l/min (10 CFM) required, at SATP* supplied at 6-8 bar (87 - 116 psi) gage Cooling from 52°C to -55°C: 20 l/min (0.7 CFM) required, at SATP* supplied at 6-8 bar (87 - 116 psi) gage Holding > 90°C: 100 l/min (3.5 CFM) required, at SATP* supplied at 6-8 bar (87 - 116 psi) gage Holding 80°C to 90°C: 130 l/min (4.6 CFM) required, at SATP* supplied at 6-8 bar (87 - 116 psi) gage Holding 51°C to 80°C: 50 l/min (1.8 CFM) required, at SATP* supplied at 6-8 bar (87 - 116 psi) gage Holding < 51°C: 20 l/min (0.7 CFM) required, at SATP* supplied at 6-8 bar (87 - 116 psi) gage 10 mm OD push-in tube connection 	

L40/M40 Thermal System: -55°C to +200°C

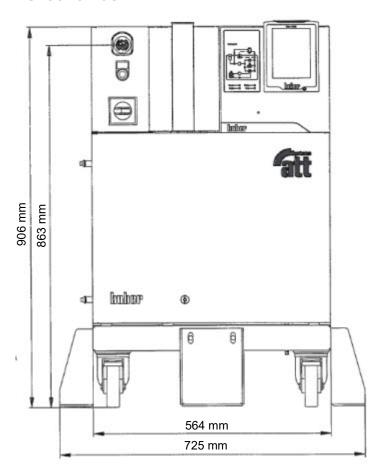
Power	NOTE			
	Controller and chiller connect to the same power line with a shared ground.			
	Main controller	 Single Phase: (200) 208-240 VAC 50/60 Hz 2200 VA Source: North American: NEMA L6-15 for 208-240 VAC Europe: CEE VII (Schuko) Other: consult factory 		
	Chiller unit	 Single Phase: 208 VAC 2 ~ 60 Hz, 20 A or 230 VAC 1 ~ 50 Hz, 16 A Source: North American: NEMA L6-30 for 208-240 VAC Europe: CEE VII (Schuko) Other: consult factory Mains voltage (in accordance with EN60034-1): Voltage ±5% with a simultaneous frequency tolerance of ±2% (for example, -5% voltage and +2% frequency is not allowed, -5% voltage and -2% frequency is allowed) 		
Coolant	Circulating chuck cooling fluid HFE7200 Normal cooling liquid consumption = 50 to 100 ml/month.			
Environmental Conditions	Site requirements	 For indoor use only Installation site ≤2000 m altitude Installed on a level, even with surface Position the thermal system on the left side of the station due to the thermal hose and cable connection length. Longer thermal hose and cables are available, but may affect performance. The unit should be located so as not to restrict access to the mains power switch. 		
	Temperature	Ambient temperature: +18°C to +28°C		
	Relative humidity	Relative humidity: 20% to 60%		
	Seismic restraints	To use the seismic restraints, 4 anchor bolts must be embedded in the floor at the customer site for seismic restraint use. See your ATT user documentation for details on placement.		
Communications	RS-232 or USB			
Dimensions (WxDxH)	Controller	See Controller Dimensions on page 4.		
	Chiller	See Chiller Dimensions on page 3.		
Weight	Controller	• 11 kg (24.3 pounds)		
	Chiller	• 90 kg (198 pounds)		
	Two people are requi	red to roll the chiller from the crate.		

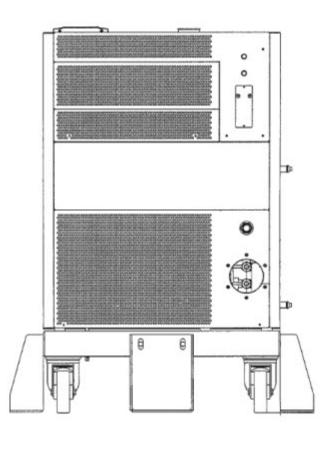
^{*} Standard Ambient Temperature And Pressure (SATP)

L40/M40 Thermal System: -55°C to +200°C

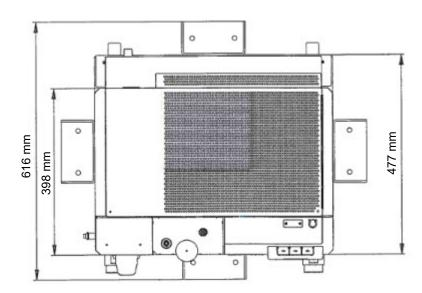
Chiller Dimensions

Front and Back



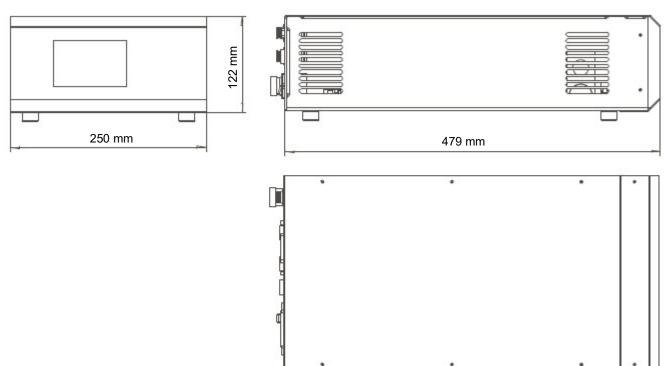


Top



L40/M40 Thermal System: -55°C to +200°C

Controller Dimensions



© Copyright 2018-2023 FormFactor, Inc. All rights reserved. No part of this document may be reproduced, transmitted or displayed in any form or by any means except as duly authorized by FormFactor, Inc. FormFactor and the FormFactor logo are trademarks of FormFactor, Inc. All other trademarks are the property of their respective owners.

Important Notice

While the information contained herein is believed to be accurate as of the date hereof, no express or implied representations or warranties are made with respect to its accuracy or completeness. FormFactor, Inc., and its subsidiaries disclaim liability for any inaccuracies or omissions. All information is subject to change without notice.

Users are required to read and follow carefully all safety, compliance and use instructions. Users assume all loss and liability arising from the use of products in any manner not expressly authorized. The conditions and methods of use of products and information referred to herein are the entire responsibility of the user and, to the maximum extent permitted by applicable law, FormFactor, Inc., and its subsidiaries shall not be liable for any damages, losses, costs or expenses arising out of, or related to, the use thereof.

No license, express or implied, by estoppel or otherwise, under any intellectual property right is granted in connection herewith. Users shall take all actions required to avoid intellectual property infringement.

Corporate Headquarters

7005 Southfront Road Livermore, CA 94551 Phone: 925-290-4000 www.formfactor.com

